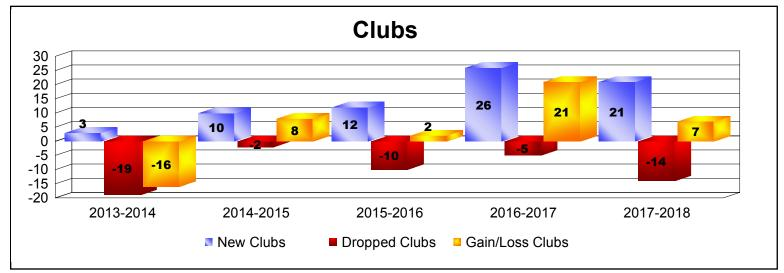
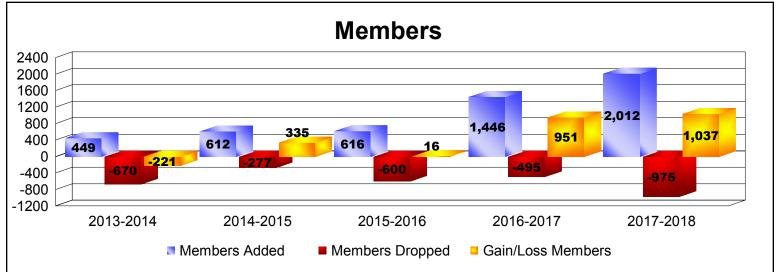
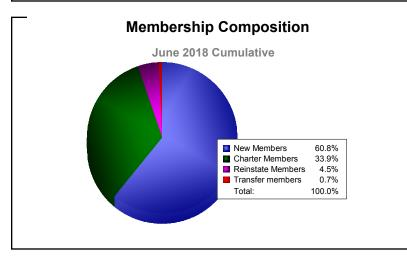
District 322 E

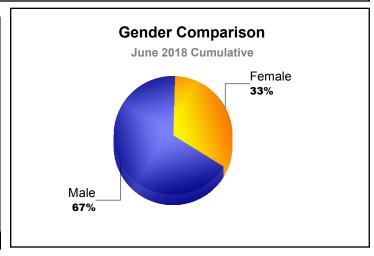
As of June 2018 Cumulative

Year	New Clubs	Dropped Clubs	Gain/ Loss Clubs	New Members	Charter Members	Reinstate Members	Transfer Members	Total Member Added	Total Members Dropped	Gain/ Loss Members
2013-2014	3	-19	-16	292	120	22	15	449	-670	-221
2014-2015	10	-2	8	295	297	14	6	612	-277	335
2015-2016	12	-10	2	178	363	72	3	616	-600	16
2016-2017	26	-5	21	562	792	87	5	1446	-495	951
2017-2018	21	-14	7	1224	682	91	15	2012	-975	1037
Average	14	-10	4	510	451	57	9	1027	-603	424









MBR0065 Page 1 of 1 8/27/2018 9:23:26AM